

WPA-70090-4CF-EDIN-X

Single Band | Panel Antenna | V-Pol | 90° | 13.6 dBi | Fixed Tilt

• Single band, panel antenna with fixed electrical tilt

Ordering Options

When ordering, replace the "X" in the model number with the electrical downtilt. Select from the options listed in the Electrical Downtilt section below.

Electrical Characteristics			606-0	60 MHz		
Frequency Bands		696-806 MHz 806-960 MHz				
Polarization		Vertical				
Horizontal Beamwidth		92°	92°		90°	
Vertical Beamwidth		17°		15°		
Gain		13.1 dBi	13.1 dBi		13.6 dBi	
Electrical Downtilt		(×) 0				
Impedance		50Ω				
IM3 (2x20W carrier)		-147 dBc				
Upper Sidelobe Suppression (0°)		-16.2 dB	-18.3 dB			
Front-to-Back Ratio (±30°)		-23.8 dB		-23.5 dB	 ЫВ	
VSWR		1.5:1				
Null Fill		5% (-26.02 dB)				
Input Power		500 W				
Total Number of Connectors		Antenna has 1 connector located on the center (back) of the antenna				
Connectors Per Band 696-960 N	ИНz	1 Connector, Elongated 7/16-DIN Female (EDIN)				
Lightning Protection		Direct Ground				
Mechanical Characteristics						
Dimensions (Length x Width x Depth)		1206 x 204 x 151	mm	47.5 x 8.0 x 5.9	in	
Depth with z-brackets		191	mm	7.5	in	
Weight without Mounting Brackets		5.4	kg	11.9	lbs	
Wind Area	Front	0.25	m²	2.7	ft²	
	Side	0.18	m²	2.0	ft²	
Survival Wind Speed		>201	km/hr	>125	mph	
Wind Load	Front	362	N	81	lbf	
(161 km/hr or 100 mph)	Side	323	N	73	lbf	



Quoted performance parameters are provided to offer typical, peak or range values only and may vary as a result of normal testing, manufacturing and operational conditions. Extreme operational conditions and/or stress on structural supports is beyond our control. Such conditions may result in damage to this product. Improvements to products may be made without notice.



WPA-70090-4CF-EDIN-X

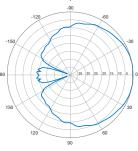
Single Band | Panel Antenna | V-Pol | 90° | 13.6 dBi | Fixed Tilt

Mounting Options	Part Number	Image	Fits Pipe Diameter	Weight				
All mounting bracket kits are ordered separately unless otherwise indicated. Select from the options listed below.								
2-Point Mounting and Downtilt Bracket Kit	21699999		50-102 mm 2.0-4.0 in	5.4 kg 11.9 lbs				

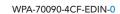


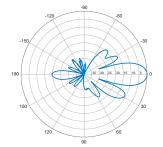
WPA-70090-4CF-EDIN-X

Horizontal | 750 MHz

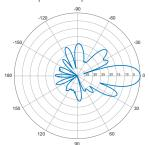


Horizontal | 850 MHz





0° | Vertical | 750 MHz



0° | Vertical | 850 MHz