


TRI BAND | BACK-TO-BACK | CANISTER ANTENNA | X-POL | FIXED TILT | 610 MM (24.0 IN)

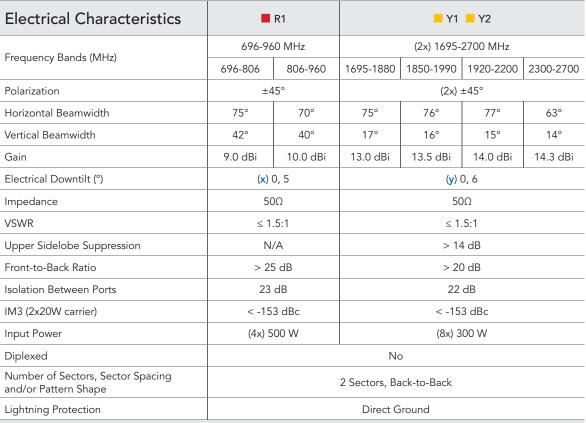
Features

- Back-to-Back configuration with 12 connectors
- Ideal for Small Cell / DAS applications
- Available with 4.3-10 or 7/16-DIN connectors
- Four unique mounting options
- Available for order with a grey, brown or black radome

Connector Description

The antenna has 12 connectors located at the bottom.





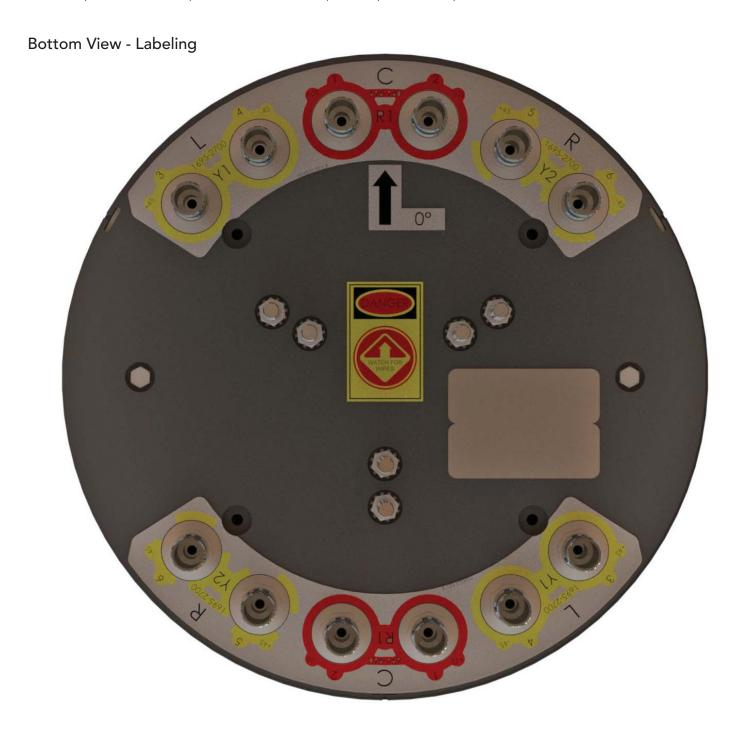
Mechanical Characteristics				
Antenna Dimensions (Height x Diameter)	610 x 371	mm	24.0 x 14.6	in
Weight without Mounting Bracket Kit	10.9	kg	24.1	lbs
Antenna Volume	0.07	m³	2.3	ft³
Survival Wind Speed	241	km/hr	150	mph
Wind Area	0.22	m²	2.4	ft²
Wind Load (160 km/hr or 100 mph)	191	N	43	lbf

Quoted performance parameters are provided to offer typical, peak or range values only and may vary as a result of normal testing, manufacturing and operational conditions. Extreme operational conditions and/or stress on structural supports is beyond our control. Such conditions may result in damage to this product. Improvements to products may be made without notice.





TRI BAND | BACK-TO-BACK | CANISTER ANTENNA | X-POL | FIXED TILT | 610 MM (24.0 IN)

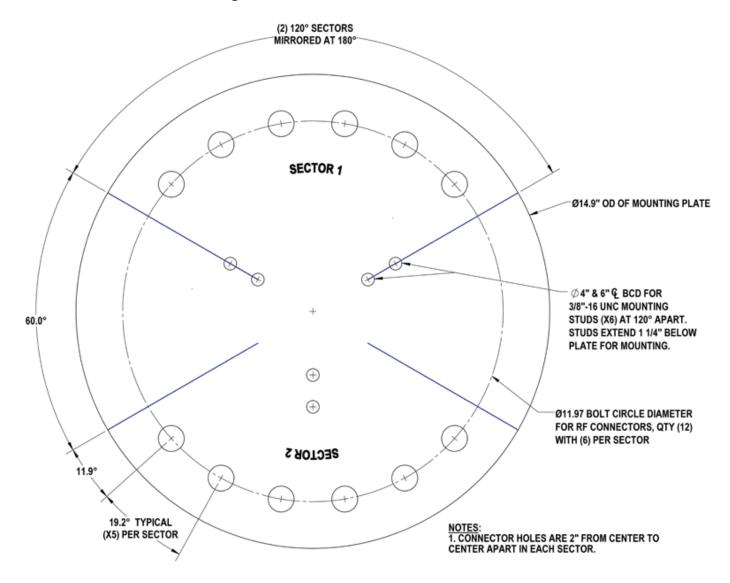


Quoted performance parameters are provided to offer typical, peak or range values only and may vary as a result of normal testing, manufacturing and operational conditions. Extreme operational conditions and/or stress on structural supports is beyond our control. Such conditions may result in damage to this product. Improvements to products may be made without notice.



TRI BAND | BACK-TO-BACK | CANISTER ANTENNA | X-POL | FIXED TILT | 610 MM (24.0 IN)

Bottom View - Connector Diagram





TRI BAND | BACK-TO-BACK | CANISTER ANTENNA | X-POL | FIXED TILT | 610 MM (24.0 IN)

Ordering Options

When ordering, select the Radome Color, Degree of Electrical Downtilt for the Low (x) and Mid Bands (y) and the Connector Type (z).

	Electrical Downtilt Degree		Connector Type (z)		
Radom Color	Low Band R1 (x)	Mid Band Y1 Y2 (y)	4.3-10 Female	7/16-DIN Female	
Grey Pantone 420 C	0°	0°	CUUB070X06F 00 s0	CUUB070X06F 00D 0	
	0°	6°	CUUB070X06F 06 s0	CUUB070X06F 06D 0	
	5°	0°	CUUB070X06F 50s 0	CUUB070X06F 50D 0	
	5°	6°	CUUB070X06F 56 s0	CUUB070X06F 56D 0	
Brown Pantone 476 C	0°	0°	CUUB070X06F 00 s0BR	CUUB070X06F 00D0BR	
	0°	6°	CUUB070X06F 06s 0 BR	CUUB070X06F 06D0BR	
	5°	0°	CUUB070X06F 50 s0 BR	CUUB070X06F 50D0BR	
	5°	6°	CUUB070X06F 56 s0 BR	CUUB070X06F 56D0BR	
Black RAL 9011	0°	0°	CUUB070X06F 00s 0 BK	CUUB070X06F 00D0BK	
	0°	6°	CUUB070X06F 06s 0 BK	CUUB070X06F 06D 0 BK	
	5°	0°	CUUB070X06F 50 s0 BK	CUUB070X06F 50D 0 BK	
	5°	6°	CUUB070X06F 56 s0 BK	CUUB070X06F 56D 0 BK	



TRI BAND | BACK-TO-BACK | CANISTER ANTENNA | X-POL | FIXED TILT | 610 MM (24.0 IN)

Mounting Kits

This antenna can be mounted using any of the following mounting kits. Mounting kits must be ordered separately.

Side Mounting Bracket Kit	Top Mounting Bracket Kit	Utility Pole Mounting Bracket Kit	Wide Diameter Pole Top Mounting Bracket Kit
CWT-MKS-SIDE	CWT-MKS-TOP	WB3X-MKS-01	CWT-MKS-BASE-xx